

Colorado Medicaid RAC

~~/

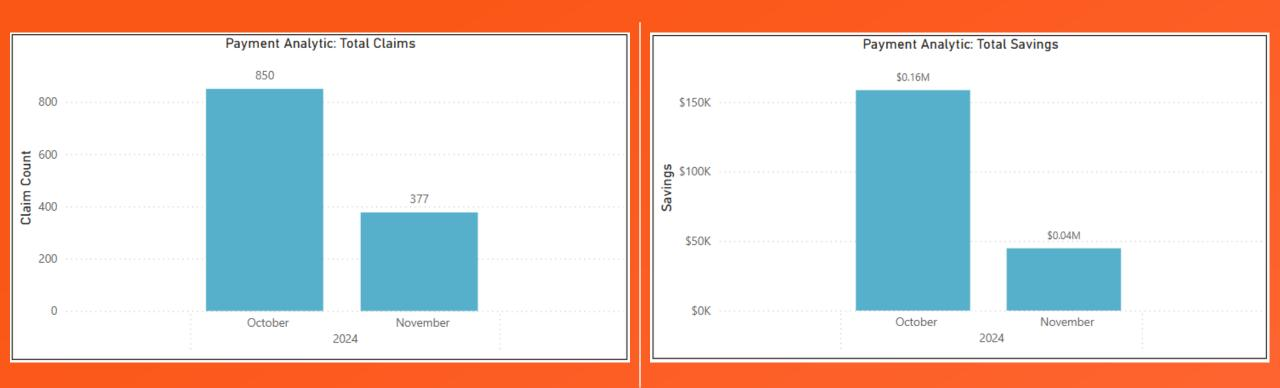
October 2024- December 2024

Complex Medical Records Request

October 2024 - December 2024

Medical record requests were mailed in October. However, all complex review activities audits have been placed on hold by HCPF beginning in October 2024 and remain in hold. As a result, audits have not moved forward there are no metrics to report.

Automated Scenarios Mailed this Quarter



*Automated Reviews were mailed in October and part of November; however, all other automated audits have been paused by HCPF since December 2024

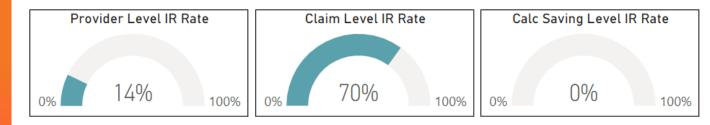
CO RHC and FQHC Encounters one per day This Quarter

There were finding claims mailed this quarter and zero Informal Reconsiderations or Appeals.

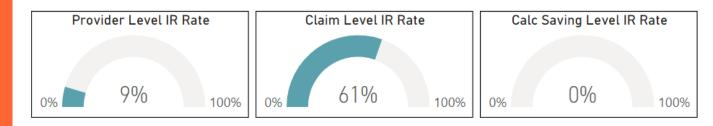
SFY to date

Demographics or Inappropriate Age

This Quarter



ſ	Provider Level Appeal Rate			Cla	im Level Appea	al Rate	Calc S	aving Level Ap	peal Rate
	0%	0%	100%	0%	0%	100%	0%	0%	100%



	Provider Level Appeal Rate			Cla	im Level Appea	l Rate	Calc Saving Level Appeal Rate		
(0%	0%	100%	0%	0%	100%	0%	0%	100%

E&M Services with Modifier 59



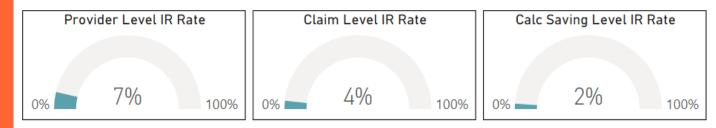
There were finding claims mailed this quarter and zero Informal Reconsiderations or Appeals.

SFY to date

EAPG Outpatient and Drug Split Lines

This Quarter

There were finding claims mailed this quarter and zero Informal Reconsiderations or Appeals.



Provider Level Appeal Rate	Claim Level Appeal Rate	Calc Saving Level Appeal Rate		
0% 3% 100%	0% 3% 100%	0% 4% 100%		

Genetic Testing Expanded Carrier Screening

This Quarter

There were finding claims mailed this quarter and zero Informal Reconsiderations or Appeals.

SFY to date

Genetic Testing Cancer Screening

This Quarter

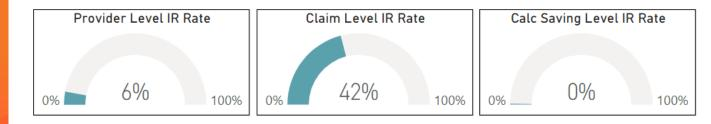
No Findings mailed this quarter for this scenario.

Provider Level IR Rate	Claim Level IR Rate	Calc Saving Level IR Rate		
0% 40% 100%	0% 24% 100%	0% 0% 100%		

Provid	Provider Level Appeal Rate			im Level Appea	al Rate	Calc Saving Level Appeal Rate		
0%	0%	100%	0%	0%	100%	0%	0%	100%

HCBS while inpatient

This Quarter



Provid	Provider Level Appeal Rate			im Level Appea	al Rate	Calc Saving Level Appeal Rate		
0%	0%	100%	0%	0%	100%	0%	0%	100%



Provider Level Appeal Rate			Clai	im Level Appea	al Rate	Calc Saving Level Appeal Rate		
0%	0%	100%	0%	0%	100%	0%	0%	100%

Home Health during inpatient

This Quarter

There were finding claims mailed this quarter and zero Informal Reconsiderations or Appeals.



Prov	Provider Level Appeal Rate			im Level Appea	al Rate	Calc Saving Level Appeal Rate		
0%	0%	100%	0%	0%	100%	0%	0%	100%

Intensity-Modulated Radiation Therapy

This Quarter

No Findings mailed this quarter for this scenario.

SFY to date

Incorrect use of bilateral modifiers

This Quarter

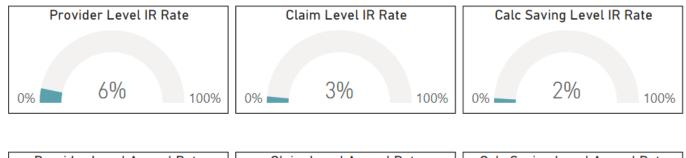
There were finding claims mailed this quarter and zero Informal Reconsiderations or Appeals.

SFY to date

Incorrect use of E&M Modifiers

This Quarter

There were finding claims mailed this quarter and zero Informal Reconsiderations or Appeals.



Pr	Provider Level Appeal Rate			m Level Appea	al Rate	Calc S	aving Level Ap	peal Rate
0%	0%	100%	0%	0%	100%	0%	0%	100%

Inpatient Transfer to specialty unit

This Quarter

There were finding claims mailed this quarter and zero Informal Reconsiderations or Appeals.

SFY to date

Inpatient Transfer

This Quarter


There were finding claims mailed this quarter and zero Informal Reconsiderations or Appeals.

SFY to date

Office Visit while inpatient

*There were 24 finding claims mailed, and 12 Informal Reconsiderations received. This Quarter

There were finding claims mailed this quarter and zero Informal Reconsiderations or Appeals.



Outpatient Duplicate

This Quarter

No Findings mailed this quarter for this scenario.

SFY to date

Professional Duplicates

This Quarter

There were finding claims mailed this quarter and zero Informal Reconsiderations or Appeals.

Provider Level IR Rate	Claim L 🖉 I 🛛 🕁 1 = 🖾 🚥	Calc Saving Level IR Rate		
0% 14% 100%	0% 10% 100%	0% 0% 100%		
Provider Level Appeal Rate	Claim Level Appeal Rate	Calc Saving Level Appeal Rate		

Provider Level Appeal Rate			Claim Level Appeal Rate			Calc Saving Level Appeal Rate		
0%	0%	100%	0%	0%	100%	0%	0%	100%

Outpatient service while inpatient

This Quarter



Provider Level Appeal Rate			Clai	m Level Appea	al Rate	Calc Saving Level Appeal Rate		
0%	0%	100%	0%	0%	100%	0%	0%	100%



Provider Level Appeal Rate			Claim Level Appeal Rate			Calc Saving Level Appeal Rate		
0%	0%	100%	0%	0%	100%	0%	0%	100%